## 20R1 Customer Webinar Studio & Admin April 02, 2020





## Sharon Lin Principal Product Manager, Veeva CDMS



## Cory Etzcorn Product Manager, Veeva CDMS



## **CDMS Product Team**



Dennis Kochanski Senior Product Manager, Vault CDMS



#### Rakesh Monassery Senior Product Manager, Vault CDMS



Mohammed Al-Adeeb Senior Product Manager, Vault CDMS

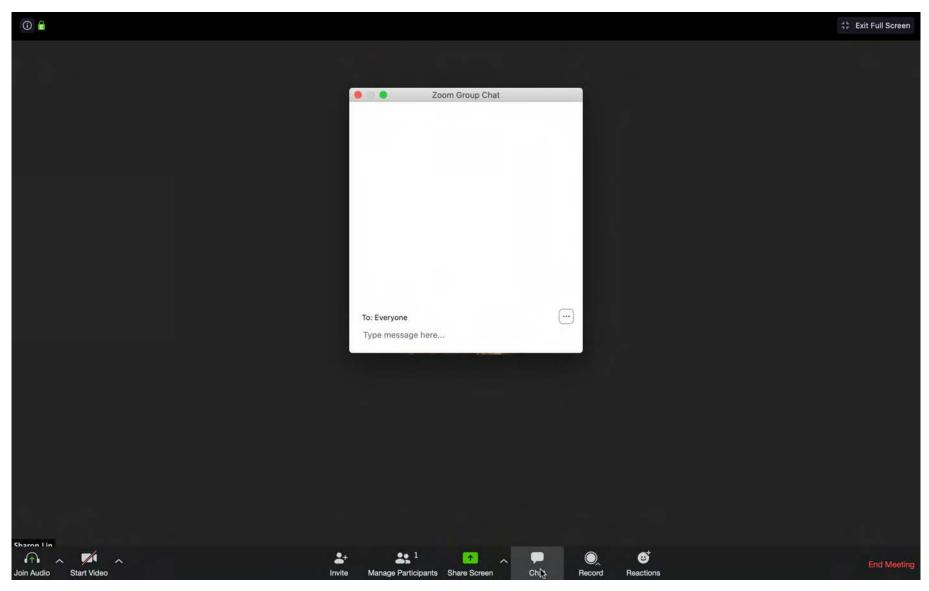


Quentin Paresys Product Manager, Vault CDMS

## **Important Disclosures**

The following is intended to outline Veeva's general product direction. It is intended for informational purposes only and does not form part of any contract. It is not a commitment to deliver any specific functionality and it should not be relied upon in making purchasing decisions. Features and functions described in this document will be released commercially only when and if they become available. The development, release, and timing of the features or functionality of Veeva's products remains at the sole discretion of Veeva.

## Interact by using Chat



### 20R1 Go Live

- ALL customer vaults upgraded to 20R1
- EU starts at 2:00pm PT
- APAC & US starts at 5:00 PM PT
- May take up to 6 hours



## **20R1 General Release Resources**

### **Resources Available**

https://cdmshelp.veeva.com/lr/rn/general-releases/20r1/

- 20R1 Customer Release Preview Webinar Recording (Site Focused)
- Webinar Slides are available for download
- Abbreviated 7 min presentation for the Sites
  - Important Dates
  - Notifications Opt-In
  - Feature information
  - Pre- Release Information
  - Release Information
  - Release Impact Assessment (RIA)

\*Attending or Viewing the Site Focused Preview Webinar is a prerequisite for this Studio and Admin Webinar

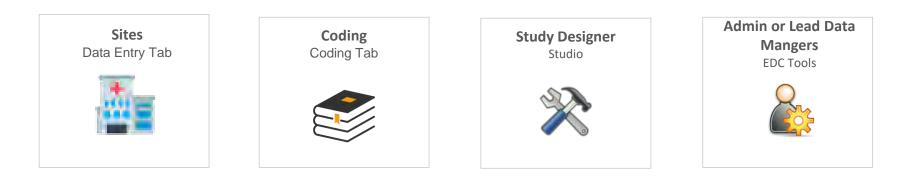


## Agenda

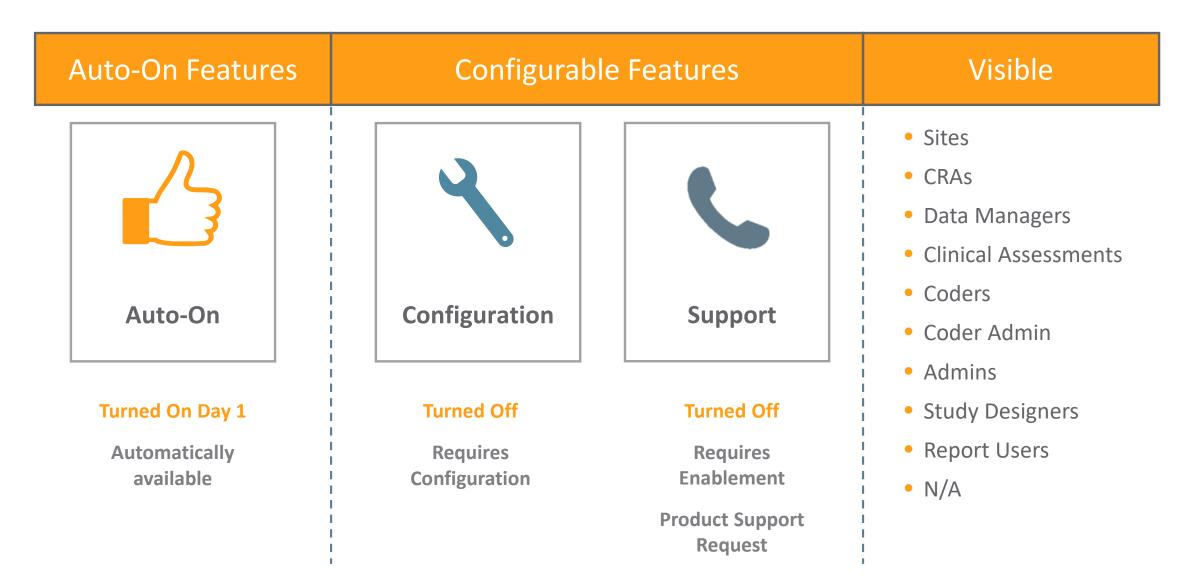
## 20R1 Feature Summary

Sites Sites		<ul> <li>#define</li> <li>Plan statement can</li> <li>be added to</li> <li>expression with</li> <li>ject one click</li> <li>Dates NEW Functions</li> <li>mails Power(),</li> <li>Sum(),Average()</li> <li>StartofDay(date,</li> <li>/Collapse timezone)</li> <li>for Item Today(timezone)</li> <li>e or label</li> <li>Reciprocal Rules</li> <li>with @Form</li> </ul>	Coding Example 2 Automated Auto- coding • Refresh button from Auto- coding • Auto-Assign deprecated	Admin Provide the second seco
Data Workbench	Early Adopter	Local Labs	20R3	<ul> <li>Delete Custom Roles</li> <li>Download Roles</li> <li>New Permissions (Manage Study, View Coding, Workbench Tab)</li> <li>Remove Manage Study From</li> </ul>
V		Copyright © Veeva Systems 2020		Deployment Admin

## 20R1 CDMS Features by Users



## Feature Enablement Detail





# Studio (Study Designer)

## Form Linking

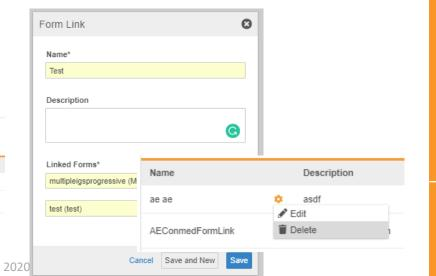
### • Overview

Studio users can define links between forms, therefore allowing display of relationships. Most common use case AEs to ConMeds.

- Link Multiple Forms AE to ConMed to MedHistory
- Link to same Form AE to AE
- Forms must be Repeating
- Business Value

Provides a better picture of relationships via forms.

Adverse Events					
Adverse Event		Headache			
Start Date		17-Mar-2020			
Ongoing?	+ New Form Link Sear	rch <b>Q</b>			
End Date	Name	Description	Linked Forms	Last Modified Date	Last Modified By
	ae ae	asdf	ae, test	3/6/2020 7:44 AM PST	Dennis Kochanski
Severity	AEConmedFormLink	Form Link description	ae, Concomitant medication	3/5/2020 12:58 PM PST	Dennis Kochanski
Toxicity Grade					
Serious?		No			



Visible



## **Copy Indication from Link**



### • Overview

Configure which form to copy the indication from, so sites have easy access to the indication through a couple of clicks. Most common example will be copying an Indication from an Adverse Event to a ConMed.

• Business Value

This will allows Sites to easily select an accurate Indication value, and so that the Form may be Coded correctly by the Coding team.

	g Configuration				
Form Ty	pe		Form Type Other*		
ConMe	ed	*			
Dictiona	ary Release		Synonym List		
GLOB	ALC3Sep17				
Verbatir	n (tem		Do Not Autocode Li	st	
Medica	ation	*		*	
Related	item(s)				
	ltem	Туре		If Type Other	
. 0	Route of Administration -	Route	*	nong gitt internations	
0	Indication -	Indication	*	nul en par en e	
0	Does Unit.			No a procession of the second	
	G Add Related Item				
Coding	Method				
V Co	de with Indication				
V Co	de with Route				
Copy In	dication From Link	Copy Ite	er Value		
G (1.4	E to ConMed		e Event (adverse_event)		
- A	E to convied	Advers	e Event (adverse_event)		

Visible

## **Progressive Display**

Copyrig

### • Overview

Study designers can design a form that can dynamically display or hide items based on a data collection point as a user progresses through a form.

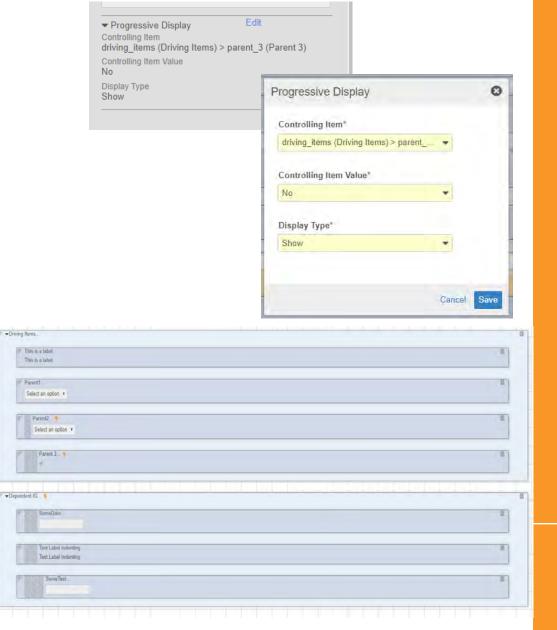
Supports hide/show or enable/disable at the Item or Item Group level.

\*Must be a codelist or boolean item type

Show/Hide	Item/item group will display (show) upon data collection when criteria is met Item/item group will not display (hide) if data collection criteria is not met
Enable	Item/item group will display (enabled) upon data collection criteria being met
/Disable	Item/item group will display grayed out (disable) if data collection criteria is not met

### Business Value

Allows for easy configuration of dynamic form elements without the need to write rules.





Visible

## **Item Indentation**

### • Overview

Study designers can indent Items on a Form using the new Indent Level property. Can be used in conjunction with composite items and columns.

### • Business Value

Indenting provides the site with a better user experience by visual grouping

¥162

	e dan V.	7
	n dd2- X	
	B0 at	
	() () () () () () () () () () () () () (	
	art. 4	
Ŧ	Travil tool 0	
	Inst. F Inst. F	-
	P ted. 9	
	tust. 6	

Visible

Automatic

STUDY DESIGNERS

 Display Over Label txt1
Short Label txt1
Indent Level
3
0
1
2



### Overview

Studio users can copy rules from another Study. Vault validates all identifiers in the copied rules and shows an indicator when a rule contains an invalid identifier.

### • Business Value

Allows for rule logic to be reused as a template reducing development time for new studies.

Copy From Study				e
How should duplicate definitions be h				
Study DK20020212_DEV1 -	Search Q			1-14 of 14
Invalid	Name 📤	Description	Form	Rule Stat
V	AE3001_LF1_AE024	If present, Event End Date must be >= Event Start Date.	Adverse Events	Active
	AE3001_LF1_AE035	If 'Is the event serious?'=YES and 'Death'=YES, then the Adverse Event Outcome must be 'Fatal'.	Adverse Events	Active
	AE3001_LF1_AE037	If 'Is the event serious'=YES and 'Death'=Yes, then an event end date must be present.	Adverse Events	Active
Show selected (2)				Cancel Copy 2 Rule(s)



#### Visible



### ODM Import/Export for Automated Deployment Studies

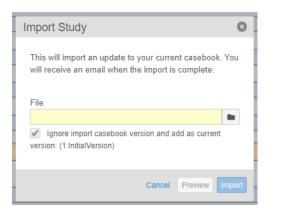
### • Overview

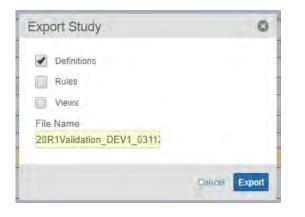
ODM import and export functionality is available for use in automated deployment Studies (new deployment model).

### • Business Value

Allows for the import of study designs from disconnected vaults, for importing standards or studies from 3<sup>rd</sup> party systems – decreasing study development time.

DEVELOPMENT Version: 1.2 🔐 🌣 🗸
STUDY INSTANCE
Edit
Export
Import
Compare Single Casebook Versions
Compare Full Study (All Versions)
Create Specifications
Validate
CASEBOOK VERSION
Edit Version Properties
Casebook Version





Automatic

Visible

## Setup Email Group

### • Overview

Define Email groups In Studio for Automatic Studies (new deployment model). This will help categorize the diff groups that emails should be sent out for notifications.

• Business Value

Helpful for commonly used email groups

Tiviy Ocucies / Virtu	iso Study - > Virtuso S	Study_DEV1		
STUDY DESIGN	Email Groups			
Schedule	+ New Email Group	Seence Q		
Settings	Name	Description	· ··· ··· ··	
Assessments (0)	Data Managers	Email list for Data Man	New Email Group	0
Email Groups (1)	Data_Managers	Email list for Data Man	Name*	
Form Links (1)			Safety_Group	
Review Plans (3)			(and the set	
Rules (14)			Description	
			All Safety members are included	
STUDY OBJECTS				
Codelists (13)				
Event Groups (5)			Cancel Save and New	Save
Events (6)				



ONLY AUTOMATIC STUDIES

Visible



# Studio Demo





## Set Subject Status rules - Enhancement

### • Overview

Study Designers will now select an event date or an item date when creating a Set Subject Status rule.

When the subject is moved to the status specified in the rule, the value of the selected date is used to set the corresponding field of the Subject status.

E.g. if the subject moves to "Enrolled", the system will populate the "Enrolled date" field with the selected event date or item date

Note: make sure the date being set has a value, it has to be used in the expression.

Business Value

This feature is needed for the integration of Vault CDMS with Vault CTMS.

It can also be helpful for reporting to establish a timeline for the subjects in a study by recording each status change date.

#### Actions

Perform the following action(s) when the Expression evaluates to true.



Visible



### Send Email rules

### Overview

Study Designers now have access to the "Send Email" rule action in which an email should be sent based on a rule, as well as defining the Subject and Message of that email.

Tokens can be used in Subject and Message to include data from the current form (with some limitations) and data from the study (e.g. Subject, PI name, Study country, Site name, etc).

Email Groups are created in Studio for automatic studies (studies using the new deployment model).

Note: Due to technical limitations, the Subject of the email is limited to 125 characters.

Actione

Tokens pertains to the selected form, and not available across forms. It also can not be in a repeating item group.

### • Business Value

This feature adds a new rule action in the Rule Editor to configure Send Email rules. Such configuration had to be done through business admin (backend) in 19R3.

form the following ac	tion(s) when th	e Expression evaluates to true.	
Send Email 👻	To:	· · · ·	ig1 (IG1)
			infusiondate (InfusionDate)
	Subject:		subject_id (Subject ID)
	oubjeet.	0/125	Static Tokens
			Event Date
	Message:		Site Number
	wessaye.		Event Group Sequence
			Subject Name
		Some text formatting with HTML tags is permitted. Learn more.	Site Name



ONLY AUTOMATIC STUDIES

Visible

## **Rule Editor enhancements**

### • Overview

The Rule Details panel can now be collapsed/expanded to give more room to the expression editor.

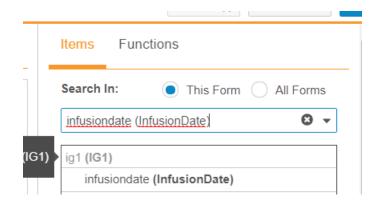
Study Designers have access to an "Items" tab on the right side of the editor, next to the Functions tab. It allows them to search for an item (by name or label) in the selected form or in the overall schedule.

Once the item has been found, the corresponding #define statement can be added to the expression with one click. The variable will be created with the item name and the reference will either use @Form or a fully qualified \$ path, depending on the option selected.

### • Business Value

This feature provides the ability to look for an item directly in the rule editor, without having to refer to an external document to find where it might be located. It also provides a quick way to insert variables without having to type.

Overall, it should make writing rules faster and easier.



Visible

Automatic

STUDY DESIGNERS



Copyright © Veeva Systems 2020

# New functions in the Rule Editor

• Overview

Study Designers can now use the following functions in the Rule Editor:

- Power(number1, number2): Returns the result of the first number to the power of the second number
- StartOfDay(date, timezone): Returns the beginning of the specified day as a datetime in the specified timezone
- Today(timezone): Returns the current date in the specified timezone
- Sum(number): Returns the sum of all the numbers provided
- Average(number): Returns the average of all the numbers provided
- Business Value

These functions broaden the scope of expressions that can be written in the rule editor.



Visible

## **Reciprocal rules**

### • Overview

Reciprocal rules change the way the expression engine is evaluating rules containing a fully qualified reference and a reference to a re-used form (using @Form).

Before 20R1, if a rule was comparing a fully qualified reference (e.g. an event date or an informed consent date) against items referenced using @Form (meaning that the same rule would apply to everywhere that form is used), changing the value of the fully qualified reference would not trigger the rule again. The rule had to be triggered from every instance of the @Form reference instead.

In 20R1, such a rule can be triggered from both sides.

Note: This behavior is only available for newly created rules. Existing rules will stay on the old behavior. Copied or deployed rules will also stay on the old behavior.

If a study needs to be copied from an existing one and also needs to use reciprocal rules, the reciprocal\_\_\_v field on the rule definition object can be manually modified (bulk change also possible through Business Admin bulk action or Vault Loader)

• Business Value

Since only one side of the rule was working, sites had to manually update all forms impacted by that rule to, for example, get rid of queries that were no longer relevant (since they changed the data).

This feature removes that manual process and allows for a better site experience.

Automatic

**ONLY NEW** 

**RULES** 

Visible

## **Example: Reciprocal Rule**

PRE – 20R1	20R1
Create a Rule	Create a Rule
If Dosing Date on Dosing Form is less (earlier) than Consent Date, then fire a query on Dosing Form Date.	Same
<b>Site Data Entry:</b> Consent Date = March 15, 2020	Site Data Entry:
Visit 1. Dosing Date = March 02, 2020 (Query fired)	Same
Visit 2. Dosing Date = March 09, 2020 (Query Fired)	
Query fired on both Dosing Forms since the Dosing Date came before the consent date	
Site Corrects Consent Date	Site Corrects Consent Date
Consent Date = March 01, 2020	Consent Date = March 01, 2020
Query does not close even though date was corrected.	Query closes.
<ul> <li>Query has to be manually closed</li> </ul>	
<ul> <li>or the form resubmitted and then query will close.</li> </ul>	



## **Review Plan Editor**

## V

## **Optional Setting in the Review Plan Editor**

### • Overview

The Optional mode can now be set in the Review Plan Editor.

• Business Value

Some customers have expressed the need to configure an "optional" review for certain forms and items. This is now available for event dates, forms and items in the Review Plan Editor.

Review Task*	Optional Review	•		Event Dates Re	00	tional Required No Review Optional	Description	
Q						InfusionDate		Required
	External ID		Required		Optional	IG1		۲
ø	vitals		100%	-	-	InfusionDate		۲
						Subject ID		0

Copyright © Veeva Systems 2020



Visible

## **Study templates for Review Plans**

### • Overview

Study Designers can add study level templates for review plans, so that every newly created site will inherit those plans. Default and override values can be defined, as well as the subject numbers for overrides. The plan assignment can still be modified after creation for each site in EDC Tools.

#### Business Value

This feature removes the need to manually configure review plans for each created site if the Review Plan is generally the same for each new site.

udy Template 0					E
	Default SDV Plan 50 percent SDV		De	efault DMR Plan 50 percent DMR	
c	Override SDV Plan 100 percent SDV		Ove	erride DMR Plan 100 percent DMR	
	Override Subjects 1-5, 10, 15		Ov	verride Subjects 1-5, 10, 15	
aviour Plana					
eview Plans					
	٩				1-4
- New Review Plan	Q Review Task	Default State	Event Dates Review	Last Modified Date	1-4 Last Modified By
New Review Plans Name 100 percent DMR		Default State Required	Event Dates Review Required	Last Modified Date 3/13/2020 3:17 AM EDT	
New Review Plan	Review Task				Last Modified By
New Review Plan	Review Task	Required	Required	3/13/2020 3:17 AM EDT	Last Modified By Quentin Paresys

Automatic

Visible



# Rules & Review Plan Editor Demo

V



# Admin

## **Email Group Assignment**

### • Overview

Assign study or non-study users to an Email Group created in Studio.

• Business Value

Users within and outside the study will receive an email notification when certain conditions are met.

	Casebook Versions	Query Rules	Jobs	Email Group Assignment	Sites	Study Countries	FTPs	Rev
Search Q	Description	Numbe	er of Users	Last Modified By		Last Modified Dat	0	
DataManagers	DM group	0	01 01 03013	Rakesh Monassery		02/24/2020 2:54 P		



Automatic

ADMIN

## Automated Deployments – Custom Roles & Objects



Overview

Deployment of custom Vault objects and custom Study Roles can be included as part of study deployments.

• Business Value

Removes the need to manually reconfigure or use VPK to deploy custom Study Roles and custom objects in each environment.

Deploy study design from the CLM-22_U	JAT2 environment
Destination Environment	
CLM-22	
Create detail PDF	
Delete Study Data 🔞	
Include System Data	
Custom Objects and Custom Ro	oles
Reason for Change	
	0/255

Visible

ADMIN

## **Create a PRD Environment after Study Creation**

• Overview

Deployment administrators can now create a Production-type environment (Study Instance record) from EDC Tools > Environments.

• Business Value

Deployment administrators can now create a production environment if one wasn't already created for their study.

My Studies > TopazStudy -All Environments Users Q Environment Type: All -1-6 of 6 12 7 CREATE ENVIRONMENT Environment **Highest Casebook Version** Study Build **Environment Type** + Development + UAT DEVELOPMENT (1 of 2 TopazStudy DEV1 2 + Training UAT (1 of 5) + Production TopazStudy\_UAT1 VIEW UAT (3 of 5) TopazStudy UAT3 3 History UAT (2 of 5) TopazStudy UAT2

Visible

Automatic

ADMIN

## **CDMS-CTMS Spark Integration**

### • Overview

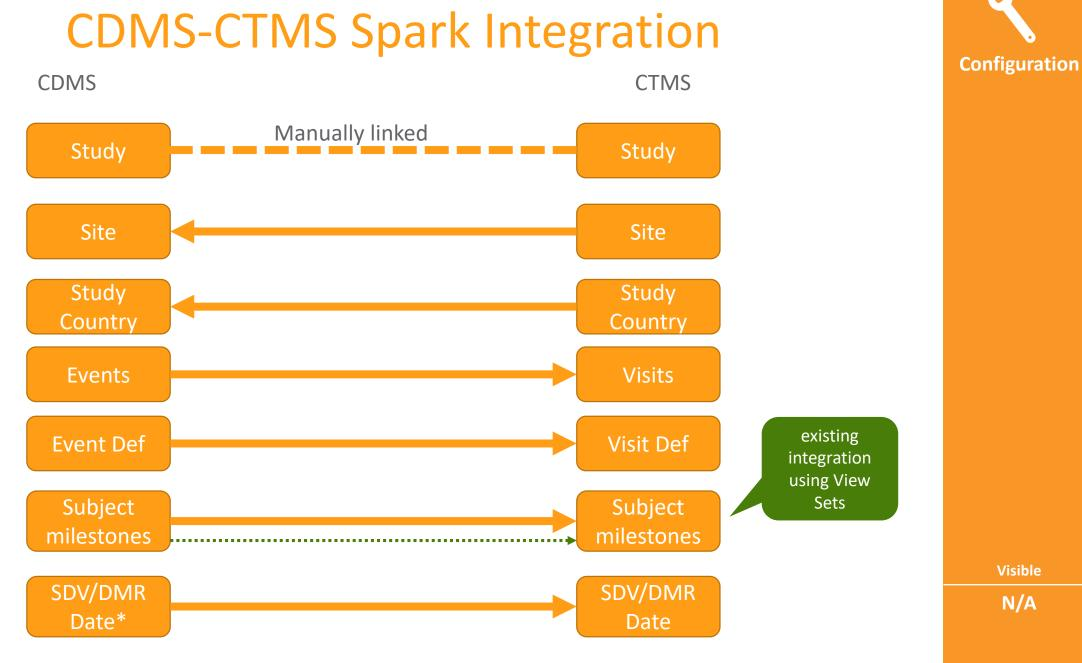
With the Veeva Vault CTMS Connection, you can easily leverage operational data from your EDC vault for operational reporting within your CTMS vault.

• Business Value

Automated and near real time data sync between Clinical Operations and Data Management.



Visible



V



### Study Designer & Designer Read Only Role

### • Overview

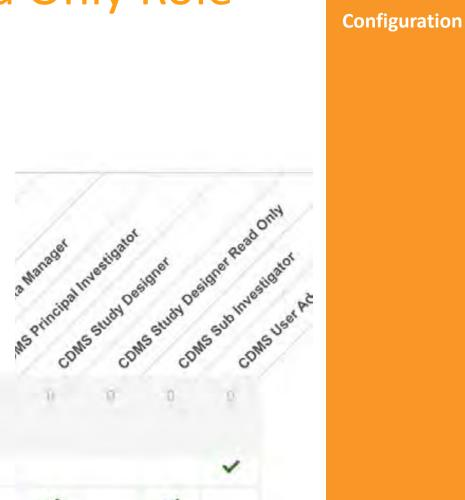
The CDMS Study Designer role and CDMS Study Designer Read Only role is intended for creating and testing study designs.

• Business Value

A user no longer needs to have the Vault Owner security profile to design their study.

PRD		CDMS Study Designer Read Only	Number of User
			Manage Role
UAT	CDMS Study Designer	CDMS Study Designer Read Only	Manage Learning
			View Casebook
DEV	CDMS Study Designer	CDMS Study Designer Read Only	View Study Design
		Nedd Only	Design Study

Manage JReview Job



Visible

### **Permission Updates**

### • Overview

- View Form Linking and Edit Form Linking
- Manage Study Role Permission
- View Code
- Workbench Tab ( \*if enabled for your Vault)
- Removed "Manage Study Lock" Permission from CDMS Deployment Administrator- Only CDMS Lead Data Manager
- Business Value
  - More defined permissions will allow users to create a custom role to select the relevant individual permissions for a desired role

Visible

**ADMIN** 

Automatic

### Manage Custom Object Permissions in Role Management



### • Overview

User Administrators can now manage Custom Objects with Read, Edit, and Delete permissions

\*Permission set required on the Security profile

### Business Value

This provides User admins the capability to define their own permissions for Custom Objects in Role Management

	aF	00	
CIU	atom Cur	atom Ch	stom DM custom DM
1	ū	đ	a a
\$	•	•	•
~	~	~	~
	~	~	~
		~	
~		~	
~			
	· · · · · · · · · · · · · · · · · · ·		

Visible

## Allow Deletion of Custom Study Roles

• Overview

User Administrators can now delete custom Study Roles (in DEV) that don't have any users assigned that role.

• Business Value

Unused Study Roles can build up over time and create confusion when assigning roles to users.



Visible

Automatic

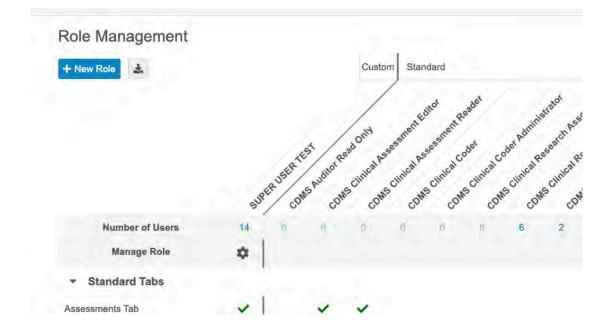
## **Download Study Role**

### • Overview

Users with access to Tools > Role Management can now download an Excel<sup>™</sup> file with a report of which permissions are assigned to which Study Role.

### • Business Value

Allows for easy documentation of an organization's Study Role permissions.





Visible

### **Provide Federated ID during User Creation (UI)**

• Overview

When creating and editing users from EDC Tools > Users, user administrators can now provide a Federated ID.

• Business Value

This change allows users to provide a Federated ID for a user account when creating users manually, empowering organizations to leverage single sign-on (SSO) with Vault.

User Name		
user1	@cdmspm.com	
Email	Title	
dev.null@veeva.com		
Last Name	First Name	
first	last	
Company	Federated ID	
	5364757858	
Language	Locale	
English	United States	*
Timezone		
(GMT-04:00) Atlantic Standard Time (America/Puer	to_Rico)	+



Visible

### **User Activity Report**

• Overview

The User Activity Report lists user actions and user login attempts in chronological order for a given time period.

• Business Value

Customers can track who had access to the system, thereby ensuring availability and compliance with data privacy and security regulations.

My Studies >	1899-180 B		All Environments		
	and the second				
ew User Import	From File	٩			1-8 of 8
Last Name	First Name	User Name	Company	Email	a csv
in	Sharon	sharon.lin@cdmspm.com	Veeva	sharon.lin@veeva.com	& User Activity Report
olbu	Sam	Studio@cdmspm.com	Veeva	sharon.lin@veava.com	
eployment	Dan	Deployment@cdmspm.com	Veeva	sharon.lin@veeva.com	
มีการเก	Amy	admin@cdmspm.com	Veeva	sharon.lin@veeva.com	
aresys	Quentin	quentin.paresys@cdmspm.com		quentin.paresys@veeva.com	
laire	Lundeby	Claire@cdmspm.com	Veeva	Claire.lundeby@veeva.com	
RC Cindy	Smith	CRC_Cindy@cdmspm.com		Sharon.lin@veeva.com	
RÇ	Custom	Custom_CRC@cdmspm.com		cory.etzcom@veeva.com	

Visible

Automatic

## Active Version & Study Country during Site Creation

### Overview

Lead data managers can now create a Study Country when creating a new Site. An active casebook version can also be set during Site creation.

### • Business Value

This removes the extra step of adding a Study Country to the Study before creating a Site.

Site Number	
Site Name	
Status	
Active	+
Study Country	
1	*
Algeria	
Argentina	
Armenia	
Austria	
United States	
+ Create new Study Country	
Active Version	
	-
	Cancel S

Now Study Site



**ADMIN** 

### Automatic

## Site-level SDV & DMR Re-assignment

• Overview

Lead data managers can now run the SDV Re-assignment and DMR Re-assignment jobs at the site level.

• Business Value

Run Review Plan jobs as needed at a Site level.

e		Frequency	
DV Re-assignment	*	Run Now	-
Execute for all Sites Select Site	es.		
eerch Q			
01 39	»	2	
02			
03	2		
64			
	-K.	2	
	**	8	
	Restor	e defaults	
	Restor		

Automatic

Visible

### CDMS 20R1 API

# Automatic

### • Overview

CDMS API (Application Programming Interface) allows users to interact with and retrieve data from the CDMS application.

• Business Value

Provide IRTs the ability to Set Subject Status and Create Event Groups.

- List of 20R1 APIs
  - Set Subject Status API
  - Unset Subject Status API
    - Updates subject status to current status
  - Create Event Group API

Visible

### **Emails Use Vault CDMS Logo**

Overview

All email notifications sent from Vault CDMS now include the Vault CDMS logo.

### Veeva Vault CDMS

Your document has finished processing and can be retrieved in the application. You may download it here: TopazStudy\_DEV1.zip.

You can see all of your Notifications on your Vault home page under Notifications.

This message is automatically generated by Veeva Vault and sent from the cdmspmdev vault cdmspmdev.vaultdev.com. If you think it was sent incorrectly, please contact your Vault administrators. To ensure delivery to your inbox, please add vaultemails@veeva.com to your address book.

Veeva Vault Copyright © 2010-2020 Veeva Systems. All rights reserved. | Privacy Policy

Visible

N/A

Automatic

Copyright © Veeva Systems 2020



## Admin Demo







## New Data Entry Interface

348 Forms	Subject         Date of Birth         Gender         Race           0100-0002         27-Dec-1990         Male         Caucasian	Subject Initials		
169	Sort By: Schedule - Sign + New Event	VISIT 1 (30-Jun-2019):Dosing		🗸 Complete 🔹 👻
5	Baseline Visit Screening 25-Jun-2019 ⋮	Any data to collect?	Yes	• : 🖬
Review 0	Physical Exam O Dosing	Start Date and Time Ø	date:	hint
<ul><li>117</li><li>28</li></ul>	Hematology Pregnancy Test Result	Stop Date and Time	date	
Queries	Baseline chest x-ray evaluation	Actual Dose	· · · · · · · · · · · · · · · · · · ·	
12 ? 17	History of disease     Response status for CML-CP	Units		•
	<ul> <li>Medical History (4)</li> <li>✓ VISIT 1 30-Jun-2019 :</li> </ul>	Frequency		•
	Vitals     Dosing	Route		•
	Hematology     VISIT 2 Did Not Occur: Subject missed event			
	COMMON FORMS More  More  More			

• Automatically enabled for New studies

• Existing Studies must be enabled

## **Form Enhancements**

Biastan	0	Date of Specimen Collection
rogressive Display	0	16-Mar-2020
Controlling Item*		10,000,2020
pregnancy_test (Pregnancy Test) > res		Specimen Type
Controlling Item Value*		Blood
Positive Q	*	Result
		<ul> <li>Positive</li> </ul>
Display Type*		O Negative
Show	7	
	Cancel Save	Pregnancy Term
	ounder ound	Pregnancy Week
		4

denting	
Display Override Label If Other	
Short Label If Other	
Indent Level 3	\$
	Physical Exam (1 of 6) Body Area Extremities Indent Level 0 Physical exam performed? Indent Level 1 Date of Exam Indent Level 2
	date     indert Level 2       Did the physical exam identify any abnormalities?     •       • Yes     •       • No     •
	0/1502

## Linking Forms and Copy Indications

orm Linking	Form Link	0			
			Common Forms: Advarse Events : Ref	erence # 1 (1 of 6) 🐗 🖡	🖋 Edit Form 🖞 🕶
	Name*		FORM   & GENERAL MEDICAL HISTOR	Y (0) SPRIOR AND CONCOMITANT (0)	
	AE to ConMed		Adverse Events		
	Description		Adverse Event	Headache	
			Start Date	17-Mar-2020	
	Linked Forms* adverse_event (Adverse Event)	Ongoing?	No		
		End Date	17-Mar-2020		
		Severity.	Mid		
	concomitant_medications (Concomitant Me	edications) 👻	Toxicity Grade	Mid (Grade 1)	
		Serious?	No		
	Cancel Save and	d New Save	AE Serious Details		

Coding Configuration				
Form Type:		Form Type Other*		
ConMed	•			
Dictionary Roleana		Synicitym List		
GLOBALC3Sep17				•
Verboury item		Un Not Autocode L	et.	
Medication	-			*
Related Nem(s)				
Herry	Type		If Type Olher	
II 8 Route of Administration	Route	+		
11 O Indication	- Indication		politik melony	
II O Does Unit	• Dose			
O Add Related Hero				
Cooling Method				
Code with Indication				
Code with Route				
Copy Indication From Link				
Link		em Value		
AE to ConMed	<ul> <li>Advor</li> </ul>	se Event (adverse_event		
Deviato				Earcai

DRM   CADIFERSE EN EN CAD						cop	y	dicati			
Prior and Concomitant Medications		Link and Copy									
Medication	Tylenol	Adverse Event									1-3 o
		Reference #	Event	Adverse Event	Start Date	Dagoing?	End Data	Severity	Toxicity Grade	Serious?	
Start Date	10-Mar-2020		Common Forms	Headache	00-Mer-2020	Yes.					
Start Time	10:00	2	Common Forms	Hastache	10-Mar-2020	No	10-Apr-2020	Mid	Mild (Grade 1)	Na	
Start Time	10:00	1 a	Dommon Forms	Hamilton	11-444-3020	-560	11-Mar-2020	Mild	Mild (Grade 1)	Ma	
Ongoing?	No										
End Date	10-Mar-2020										- [
End Time	10:05										
Indication	• • · · · ·	(Dunk)	and Copy								

## **Email Groups**

New Email Group	٥									
Name*										
Safety_Group										
Description		Virtuso Study_	DEV/1							
All Safety members are included		virtuso Study_	Casebook Versions	Query Rules	Jobs	Email Group Assignment	Sites	Study Countries	FTPs	Review P
							-			
Cancel Save a	and New Save	All Email	Groups > Sa	fety_Group						
		+ Add Oth	er User Sautodio		2					
		Last Name	1	First Name		User Name	Com	pany	Email	

	Define	Email	Group
in	Studio		-

• Add users to Email group in EDC Tools

• Create a rule that triggers an email to the Group (eg. Serious Adverse Event occurs, an email gets sent to the Safety Email group)

#### Actions

Perform the following action(s) when the Expression evaluates to true.

Send Email 🔻	То:	•	ig1 (IG1)	
			infusiondate (InfusionDate)	
S	ıbject:		subject_id (Subject ID)	
0		0/125	Static Tokens	
			Event Date	
Ma	ssage:		Site Number	
IVIC	saye.		Event Group Sequence	
			Subject Name	
	Some text formatting with HTML tags is permitted. Learn r	nore.	Site Name	-

## **Rule Enhancements**

Copy Rule	S			
Rules + New Rule	opy From Study	Search	Q	
New Rule Items Function All functions - Or Power Right Round Second Sqrt StartOfDay Substitute Sum	Functions	Q	<ul> <li>Pov</li> <li>Sun</li> <li>Ave</li> <li>Star date time</li> <li>Tod zon</li> </ul>	rage tof e, ezon ay(t

Define what dates are associated to the Subject Status
Actions
Perform the following action(s) when the Expression evaluates to true.
Set Subject Status   Enrolled  Set status change date to: Event  Main_Study_Cohort_1 > Visit1
New Items tab and Enhanced UI for Faster Rule Creation

	Items Functions
]	Search In:   This Form  All Forms
	infusiondate (InfusionDate)
(IG1)	ig1 (IG1)
	infusiondate (InfusionDate)

### **Optional Review Plans & Jobs**

Treatment C

Treatment C

Review Task* SDV			S No Review	
Q			InfusionDate	Required
External ID infusiondate		quired No Review Option	1G1	C
C vitals	1	00%	InfusionDate	0
			Subject ID	۲
	eons Query Rules Jobs Email Gr Edit Site Templates Site: 100 (Vermont)	oup Assignment Stees Study Countr	ani FTPs <b>Promote Accurrent</b> Accounted	
Caseccek Ver Site Templates © Q. 5as Site Number	Edit Site Templates Site: 100 (Vermont) Default SDV Plan	Defau® DMR Plan	O Default SDV Plan	
Casebook Ver Site Templates 0 Q, Sas	Edit Site Templates Site: 100 (Vermont)		0	
Caseccek Ver Site Templates © Q. 5as Site Number	Edit Site Templates Site: 100 (Vermont) Default SDV Plan SDV Medum Rick Plan	Datauit DMR Pian     OMR High Risk Pian     Override DMR Pian	Default SDV Plan SDV Medum Risk Plan	
Caseccek Ver Site Templates © Q. 5as Site Number	Edit Site Templates Site: 100 (Vermont) Delauli SDV Plan SDV Medum Risk Plan Override SDV Plan	Default DMR Plan     DMR High Risk Plan     Override DMR Plan     Override Subjects	Default SDV Plan SDV Medum Risk Plan	Subject: 9 Event

Job History Job Schedule (0) Status All - Type All -9 + New Job ID Type Status User Information File Log Created 03/27/202 79344 New Job PDT 03/27/20 79343 Type Frequency SDV Re-assignment Run Now Execute for all Sites Seloct Sites Lancel Run Now

 Create Review Plan with optional Reviews in Studio

• Assign Review Plan to Site in EDC Tools – Review Plan Assignment

• Run job – SDV Reassignment or DMR Reassignment for all sites or select sites to execute Review Plan

ect: 0100-0006 :		_	_	Sew []]	Screening visit : Iter	m QuickView	
vent	?		~	~			
PreScreen 18-Mar-2020			0	0	Is the subject childbearing potential	I? Yes	0
Screening visit 25-Mar-2020	-	-			Surgically Sterile		0
EligibCriter		-			Other		0
Demog					Specify Other Reason for Non-Child		0
Treatment Cycle A (1) - Visit 1	14			101	Bearing Potential		
Treatment Cycle A (1) - Visit 2	18	1		0	Pregnancy Test		0
					Date of Specimen Collection	25-Mar-2020	0
					Time of Specimen Collection	10:00	0
					Specimen Type	Urine	O optional
					Result	Positive	0
					Pregnancy Term		0
					Pregnancy Week		0

## **Review Plan Template & New Sites**

Study Template 0	Default SDV Plan SDV High Risk Plan	Edit Default DMR Plan DMR High Risk Plan
	Override SDV Plan	Override DMR Plan
	Override Subjects	Override Subjects
	New Study Site	
	Site Number	<ul> <li>Create a Review Plan Template in Studio so any new site inherits the Review Plan</li> </ul>

+

-

Cancel Save

• Adding a new Site in EDC Tools can add a new Study Country and select active Casebook version at the same time. (*these were previously separated*)

Active

Algeria

Austria United States

Active Version

+ Create new Study Country

Argentina Armenia

Study Country

## **Deployments and Environments**

Deploy Study Design	
Deploy study design from the CLM-22_UAT2 environment	
Destination Environment	
CLM-22	-
Create detail PDF	Add Production Environr
Delete Study Data 3	Sector and a sector of the sec
Delete oludy Data D	My Studies > TopazStudy +
<ul> <li>Include System Data</li> </ul>	☆ My Studies > TopazStudy -
<ul> <li>Include System Data</li> <li>Custom Objects and Custom Roles</li> </ul>	My Studies > TopazStudy -
Include System Data	Search Q Environment Type: All
<ul> <li>Include System Data</li> <li>Custom Objects and Custom Roles</li> </ul>	Environment  TopazStudy_DEV1  TopazStudy_UAT1
<ul> <li>Include System Data</li> <li>Custom Objects and Custom Roles</li> </ul>	Search Q Environment Type: All Environment TopazStudy_DEV1

#### nts at a later time

My Studies > 1	opaz	Study +	All Environments	Users		
earch I	Q	Environment Type: All 👻				1-6 of 6
Environment		-	Highest Casebook Version	Study Build	Environment Type	+ Development
TopazStudy_DEV1				2	DEVELOPMENT (1 of 2	+ UAT + Training
TopazStudy_UAT1			1	1	UAT (1 of 5)	+ Production
TopazStudy_UAT3			4	1	UAT (3 of 5)	3 History
TopazStudy_UAT2				1	UAT (2 of 5)	

### **Role Management**

### **Permission Updates**

- View Form Linking and Edit Form Linking
- Manage Study Role Permission
- View Code
- Workbench Tab ( \*if enabled for your Vault)
- Removed "Manage Study Lock" Permission from CDMS Deployment Administrator

		CRA	atom CRC CU	mon	som DM1
	C	NO. CU	10 CU	oto cus	10 C
Number of Users	1	ū	U.	ā,	à
Manage Role	\$	•	•	•	
Standard Tabs					
Permissions					
<ul> <li>Custom Objects</li> </ul>					
Protocol Deviation					
Read	~	~	~	~	
Edit		~	~	~	
Delete			~		
Custom Labs					
Read	~		~		
Edit	~				

### Delete Custom Roles

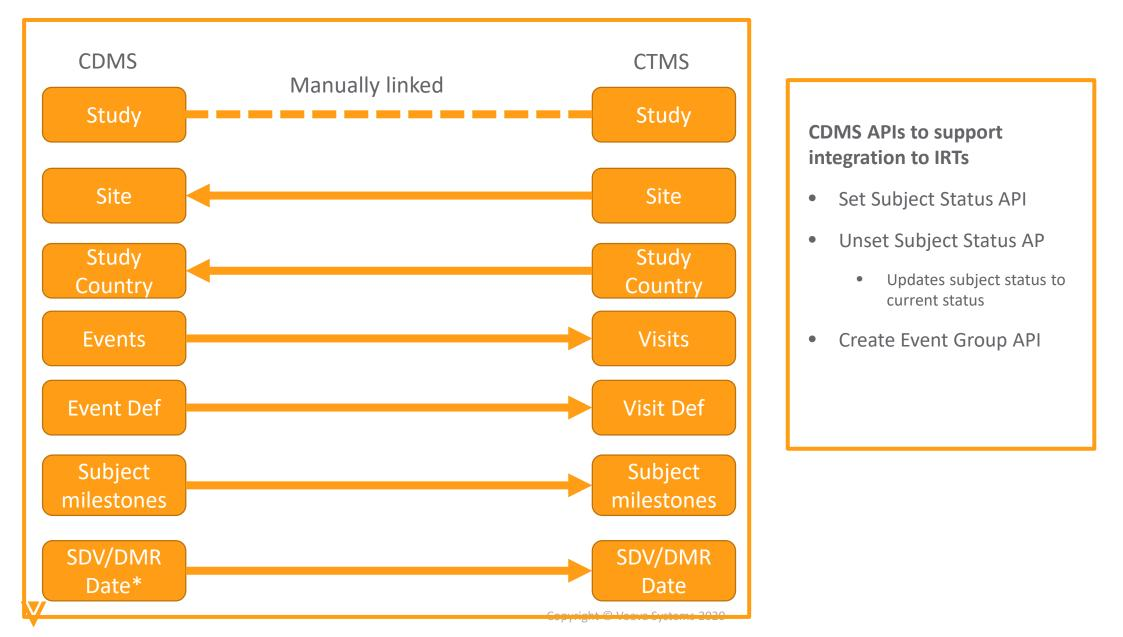
H Naw Role	Custom
	Custon COR Custon ORC Custon ON Custon ON CUSTON CON
	Custon COR Custon CRC Custon DW Custon DW CONS AND CONS
Number of Users	1 0 0 0 0 0
Manage Role	0 0 0 0
Standard Tabs	✔ Edit Rename
Permissions	B Davely
· Custom Objects	

Study Designe	er Role(	s)	
★ New Role     Download     Study Roles	a Water and the and th	Babor Designer CDMS SHOP DE	signer Read ONLY
Number of Users	-0 -0	0	0
Manage Role			
Manage Learning			~
View Casebook	~	~	
View Study Design	~	/	
Design Study	~		

### User – Federated ID & Activity Report

Federated ID for Sin	gle Sign On							
User Name								
user1	@cdmspm.com							
			-					
Email dev.null@veeva.com	Title							
downani@voova.com								
Last Name	First Name							
first	last							
Company	Federated ID							
	5364757858							
anguage	Locale							
English	✓ United States ✓							
Stratig Annual State								
Timezone (GMT-04:00) Atlantic Standard Time (Ameri	ico/Puorto Rico)	-					User Activity Report	
(GMT-04.00) Atlantic Standard Time (Athen		My Studies						
Add as Principal Investigator		☆ My Studies > Cholecap -			All Environments	All Environments		
		New User Import From File					1-8 of 8	
		Last Name	First Name	User Name	Company	Email	EXPORT	
		Lin	Sharon	sharon.lin@cdmspm.com	Veeva	sharon.lin@veeva.com	CSV	
		Studio	Sam	Studio@cdmspm.com	Veeva	sharon.lin@veeva.com		
		Deployment	Dan	Deployment@cdmspm.com	Veeva	sharon.lin@veeva.com		
		Admin	Amy	admin@cdmspm.com	Veeva	sharon.lin@veeva.com		
		Paresys	Quentin	quentin.paresys@cdmspm.com		quentin.paresys@veeva.com		
		Claire	Lundeby	Claire@cdmspm.com	Veeva	Claire.lundeby@veeva.com		
		CRC Cindy	Smith	CRC_Cindy@cdmspm.com		Sharon.lin@veeva.com		
		CRC	Custom	Custom_CRC@cdmspm.com		cory.etzcorn@veeva.com		
/								

## **CTMS Spark Integration & APIs**



Configuration

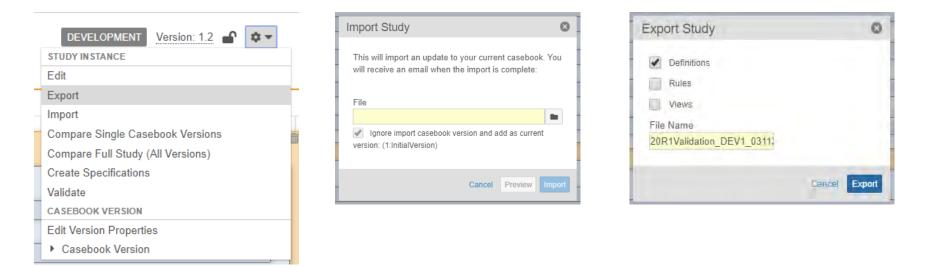
Visible

N/A

## **ODM Import/Export Data into Study**

### Bring in external 3<sup>rd</sup> party standards or from a disconnected Vault

• only in Automated Deployment Studies in Studio







## Thank you